Heart Rhythm

The Official Journal of the Heart Rhythm Society, The Cardiac Electrophysiology Society and The Pediatric & Congenital Electrophysiology Society



Check for updates

Research Letter

Efficacy and safety of once-daily carvedilol in patients with atrial fibrillation: A randomized, double-blind, placebo-controlled trial

Jong-Il Choi, MD, PhD, MHS, MSc, ^{1,21} Yae Min Park, MD, PhD, ² Yong-Seog Oh, MD, PhD, ³ Jin-Bae Kim, MD, PhD, ⁴ Seongwook Han, MD, PhD, ⁵ Jong-Sung Park, MD, PhD, ⁶ Young Keun On, MD, PhD, ⁷ Kee-Joon Choi, MD, PhD, ⁸ Gyo-Seung Hwang, MD, PhD, ⁹ Moon-Hyoung Lee, MD, PhD, ¹⁰ Dong-Gu Shin, MD, PhD, ¹¹ Nam-Ho Kim, MD, PhD, ¹² Dae-Kyeong Kim, MD, PhD, ¹³ June Namgung, MD, PhD, ¹⁴ Dae-Hyeok Kim, MD, PhD, ¹⁵ Hyung-Wook Park, MD, PhD, ¹⁶ Hwan-Cheol Park, MD, PhD, ¹⁷ Eue-Keun Choi, MD, PhD, ¹⁸ Kyoung Suk Rhee, MD, PhD, ¹⁹ Seung Yong Shin, MD, PhD, ²⁰ Young-Hoon Kim, MD, PhD^{1,21}

KEYWORDS Atrial fibrillation; Carvedilol; Heart rate; Randomized; β-Blocker

(Heart Rhythm 2024;21:2051-2052) © 2024 Heart Rhythm Society. This is an open access article under the CC BY license (http://creativecommons.org/licenses/by/4.0/).

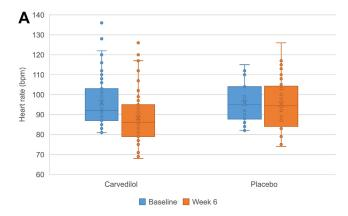
Heart rate (HR) control is a mainstay of atrial fibrillation (AF) management. Guidelines recommend first-line β -blockers for HR control in paroxysmal, persistent, or permanent AF. Carvedilol, a nonselective β -blocker, has a documented HR-lowering effect; in a dose-escalation study of Japanese patients with chronic AF (AF Carvedilol study), each dose of carvedilol (5, 10, or 20 mg once daily) significantly reduced HR from baseline (HR \geq 80 beats/min) during 6 weeks of treatment. Although off-label carvedilol indications include AF, there are currently no phase 3 clinical trial data to support carvedilol use for HR control in patients with AF. We report results from a phase 3, multicenter, randomized, double-blind, placebo-controlled trial of patients with persistent or permanent AF treated with once-daily carvedilol (Dilatrend SR capsule, Chong Kun Dang

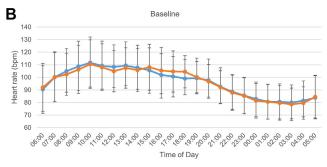
Pharmaceutical, Seoul, Republic of Korea) 8, 16, or 32 mg for 6 weeks (ClinicalTrials.gov identifier NCT03950843). Eligible patients who received carvedilol during the 6-week treatment period entered a 4-week open-label extension period.

Overall, 154 subjects were enrolled (safety analysis set). Subjects in the full analysis set received carvedilol (n = 93) or placebo (n = 42): the mean age was 66.4 ± 9.6 years; mostly were male (72.6%), with a mean resting HR of 98.3 ± 14.7 beats/min and a CHA₂DS₂-VASc score of 2.43 ± 1.64 ; and the majority (80.7%) had a modified European Heart Rhythm Association score of 2a. Most subjects had persistent AF (77.0%), and the mean AF duration was 60.7 ± 73.8 months. There were no significant between-group differences in baseline characteristics. Change in 24-hour mean HR from baseline

From the ¹Division of Cardiology, Department of Internal Medicine, Korea University College of Medicine and Korea University Anam Hospital, Seoul, Republic of Korea, ²Division of Cardiology, Department of Internal Medicine, Gachon University Gil Medical Center, Incheon, Republic of Korea, ³Division of Cardiology, Department of Internal Medicine, The Catholic University of Korea, Seoul, Republic of Korea, ⁴Division of Cardiology, Department of Internal Medicine, Keimyung University Dongsan Medical Center, Daegu, Republic of Korea, ⁶Division of Cardiology, Department of Internal Medicine, Keimyung University Dongsan Medical Center, Daegu, Republic of Korea, ⁶Division of Cardiology, Department of Internal Medicine, Samsung Medical Center, Seoul, Republic of Korea, ⁸Division of Cardiology, Department of Internal Medicine, Samsung Medical Center, Seoul, Republic of Korea, ⁸Division of Cardiology, Department of Internal Medicine, Ajou University, Suwon, Republic of Korea, ¹⁰Division of Cardiology, Department of Internal Medicine, Youngnam University Medical Center, Daegu, Republic of Korea, ¹²Division of Cardiology, Department of Internal Medicine, Wonkwang University Hospital, Iksan, Republic of Korea, Inje University Busan Paik Hospital, Busan, Republic of Korea, Inje University Hospital, Busan, Republic of Korea, Inje University Hospital, Goyang, Republic of Korea, Inje University Hospital, Iksan, Republic of Korea, Inje University Hospital, Goyang, Republic of Korea, Inje University Hospital, Gwangju, Republic of Korea, Inje University Hospital, Iksan, Republic of Korea, Inje University Hospital, Gwangju, Republic of Korea, Inje University Hospital, Cheongju, Republic of Korea, Inje University Hospital, Cheongju, Republic of Kor

²¹These authors are joint corresponding authors.





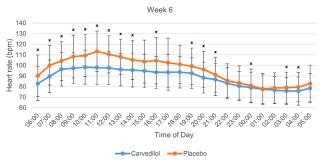


Figure 1
(A) Change in 24-hour mean heart rate from baseline to week 6 and (B) hourly mean heart rate over 24 hours at baseline (upper panel) and week 6 (lower panel). *Statistically significant between-group differences.

to week 6 (primary end point) was reduced significantly by carvedilol vs placebo (P < 0.0001) (Figure 1A); changes were maintained in the 4-week extension period. Post hoc subgroup analysis showed that changes in 24-hour mean HR from baseline to week 6 with carvedilol were dose dependent: respective mean changes for carvedilol 8 mg (n = 14), 16 mg (n = 26), and 32 mg (n = 53) were -5.07 ± 5.97 , -9.69 ± 6.34 , and -7.58 ± 8.00 (P = .0072, P < .0001, and P < .0001, respectively). More subjects achieved HR < 80 beats/min at week 6 (secondary end point) in carvedilol vs placebo groups (30.1% vs 14.3%; P = .0499), with a risk difference of 15.82 (95% confidence interval 1.72–29.93). Carvedilol was associated with a significant improvement in modified European Heart Rhythm Association scores from baseline to week 6 (P < 0.0001; secondary end point).

Hourly mean HR at baseline was similar between the 2 groups (Figure 1B, upper panel), but at week 6, carvedilol produced significant changes from baseline in hourly mean

HR at each hourly time point. In contrast, no significant changes from baseline in hourly mean HR were found in the placebo group. At week 6, modest but significant decreases in hourly mean HR were generally observed with carvedilol compared with placebo during the daytime, but there were fewer significant between-group differences at nighttime (exploratory end points) (Figure 1B, lower panel).

In the safety analysis set, 60 treatment-emergent adverse events (TEAEs) were reported in 43 subjects (27.9%) during the 6-week trial: 43 adverse events in 31 subjects (29.8%) in the carvedilol group and 17 in 12 subjects (24.0%) in the placebo group. Most TEAEs were mild (41 cases) or moderate (18 cases) in severity. The most common TEAEs were dizziness in 9 subjects (5.8%) and dyspnea in 7 subjects (4.6%).

This is the first pivotal phase 3 clinical trial to show the efficacy of once-daily carvedilol for HR control in patients with AF. Compared with placebo, carvedilol significantly decreased 24-hour mean HR from baseline to week 6 and this effect was maintained during the 4-week extension period. Changes were dose dependent with higher carvedilol doses (16 and 32 mg) effecting larger changes than the 8 mg dose. Similar results were reported in the Japanese AF Carvedilol study of patients with persistent or permanent AF, which demonstrated that once-daily carvedilol significantly reduced HR from baseline during 6 weeks of treatment.²

In conclusion, carvedilol for 6 weeks was effective in reducing HR in patients with AF and maintained efficacy during the extension period. Carvedilol was well tolerated, and the safety profile was consistent with previous reports.

Acknowledgments

Under the direction of the authors, medical writing assistance was provided by Robert A. Furlong, PhD, and David P. Figgitt, PhD, ISMPP CMPP™, Content Ed Net, with funding from Chong Kun Dang Pharmaceutical Corporation, Seoul, Republic of Korea.

Funding Sources: This work was supported by the Chong Kun Dang Pharmaceutical Corporation, Seoul, Republic of Korea.

Disclosures: The authors have no conflicts of interest to disclose.

Address reprint requests and correspondence: Dr Jong-Il Choi, Division of Cardiology, Korea University College of Medicine and Korea University Anam Hospital, 73 Goryeodae-ro, Seongbuk-gu, Seoul 02841, Republic of Korea. E-mail address: jongilchoi@korea.ac.kr

References

- January CT, Wann S, Alpert JS, et al. 2014 AHA/ACC/HRS guideline for the management of patients with atrial fibrillation: a report of the American College of Cardiology/American Heart Association Task Force on Practice Guidelines and the Heart Rhythm Society. J Am Coll Cardiol 2014;64:e1–e76.
- Inoue H, Atarashi H, Okumura K, et al. Heart rate control by carvedilol in Japanese patients with chronic atrial fibrillation: the AF Carvedilol study. J Cardiol 2017; 69:792-301
- Singh S. Carvedilol. StatPearls Web site. https://www.statpearls.com/ArticleLibrary/ viewarticle/102. Accessed February 23, 2024.